

What's New in HCL RTist 11

updated for sprint 2020.03

L7 HCL SOFTWARE

Overview

- ▶ RTist 11 is based on Eclipse 2019.06 (4.12)
- ► HCL RTist is 100% compatible with IBM RSARTE. All features (with very few exceptions) are the same.
- Note: RTist 11 is currently an experimental release and should not yet be used for production. Feedback is welcome!

HCL RealTime Software Tooling

*** EXPERIMENTAL ***

Version: 11.0.0.v20200106_2226

Release: 2020.03

(c) Copyright IBM Corporation 2004, 2016. All rights reserved.

(c) Copyright HCL Technologies Ltd. 2016, 2020. All rights reserved.

Visit https://www.hcltech.com/products-and-platforms/support

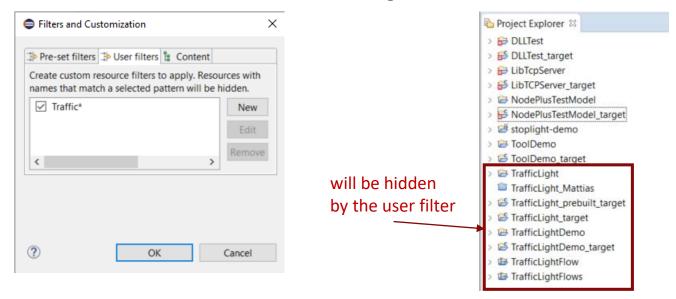


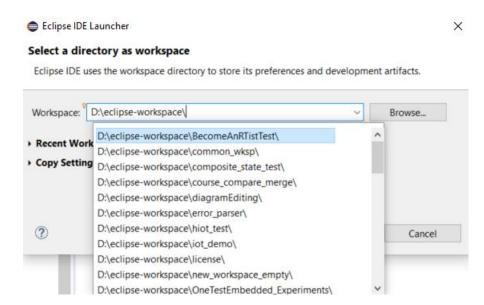
- ▶ Compared to RTist 10.3, RTist 11 includes new features from 4 quarterly Eclipse releases:
 - 2018.09 (https://www.eclipse.org/eclipse/news/4.9/platform.php)
 - 2018.12 (https://www.eclipse.org/eclipse/news/4.10/platform.php)
 - 2019.03 (https://www.eclipse.org/eclipse/news/4.11/platform.php)
 - 2019.06 (https://www.eclipse.org/eclipse/news/4.12/platform.php)
- ▶ For full information about all improvements and changes in these Eclipse releases see the links above
 - Some highlights are listed in the next few slides...

- ▶ A new Minimap view gives a better overview of the text editor contents (useful when it's large)
 - It's easy to launch it by typing "minimap" in the QuickAccess field

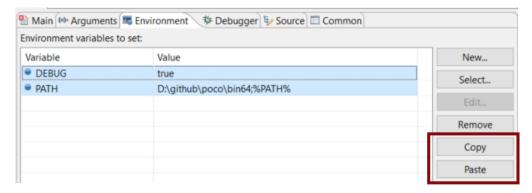
```
Showing code from the model
                       TCPServer
        LocalServerConnection(const StreamSocket& s, ^^
 44
            TCPServerConnection(s),
 45
            capsuleInst(context),
 46
 47
           thread(0),
            hasReplied(false)
 48
 49
 50
 51
 52
        void run()
 53
            thread = Thread::current();
 54
 55
            if (capsuleInst.config.logToStdOut)
 56
 57
               cout << "TCP request from " << this->:
 58
            try
 59
               char buffer[1024];
 60
               size t n:
 61
```

- ▶ The Select Workspace dialog now supports auto-completion
 - Allows to pick a workspace more easily by only using the keyboard
- User-defined filtering of the Project Explorer
 - You can now create your own regular expressions for filtering out items from the Project Explorer
 - Can be used as an alternative to working sets



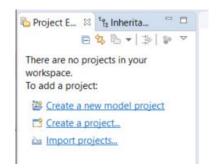


- Copy/Paste of environment variables
 - Setting up environment variables in a launch configuration is now much easier thanks to copy/paste support
 - Environment variables can be copied from one launch configuration to another, or from a text editor to a launch configuration (or vice versa)

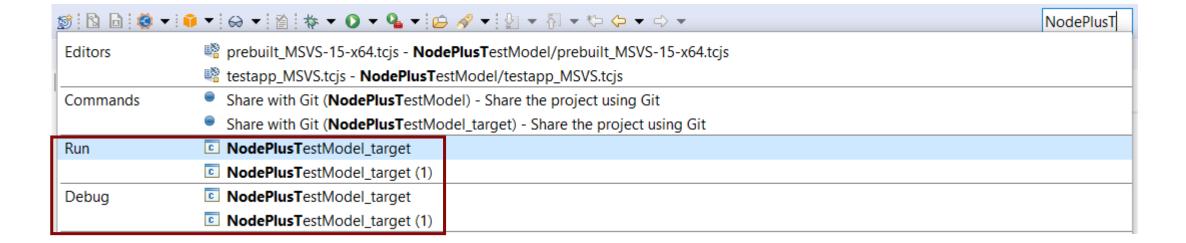




- Useful quick links for an empty workspace
 - Quick links for creating or importing projects make it easier for new users to get started with an empty workspace
 - Which quick links that are shown depend on the current perspective

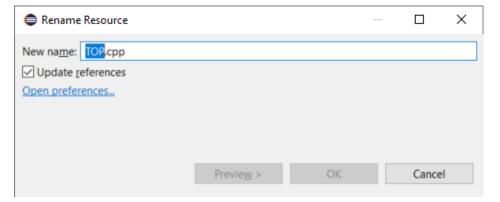


- ▶ Launch configurations are now accessible from Quick Access
 - Can start either a Run or a Debug session

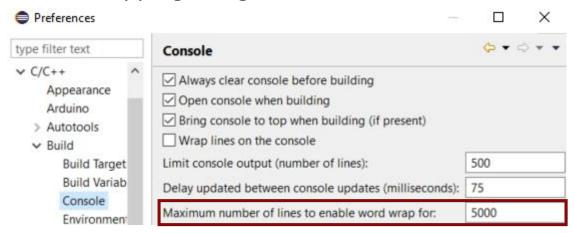


CDT 9.8 (included as part of Eclipse 2019.06)

- ▶ Possible to rename a file without triggering a refactoring
 - A checkbox controls if references to the renamed file should be updated



- ▶ New preference to address a performance issue with line wrapping a large number of lines in the console
 - C/C++ Build Console Maximum number of lines to enable word wrap for
 - Don't set this too high if Wrap lines on the console is turned on



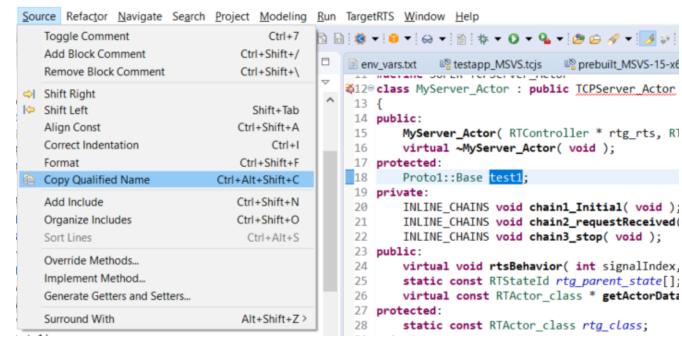
CDT 9.8 (included as part of Eclipse 2019.06)

- ▶ Improved dialog for attaching to a C++ application to debug
 - Command-line arguments for the process are now shown (allows to more easily find the process to debug)
 - The dialog now remembers a previously entered filter expression (to make it easier to attach to the same process multiple times)
- Copy the qualified name of a C++ declaration
 - A new command is available in the Source menu
 - Similar usecase as for the Copy button of the Qualified Name for a model element in the Properties view

```
☐ Properties ☒

☐ <Port> test1

General Qualified Name: NodePlusTestModel::MyServer::test1 Copy
```



CDT 9.8 (included as part of Eclipse 2019.06)

- ▶ CODAN improvements
 - Additional checks implemented, for example to detect C-style casts and goto-statements
- ▶ For more information about CDT improvements see

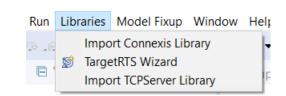
https://wiki.eclipse.org/CDT/User/NewIn96

https://wiki.eclipse.org/CDT/User/NewIn97

https://wiki.eclipse.org/CDT/User/NewIn98

Libraries Menu

- A new menu in the menu bar with a few useful commands related to libraries
 - Contains the command for launching the TargetRTS wizard (i.e. the menu replaces the TargetRTS menu)



- ▶ Commands for importing the Connexis and TCPServer libraries
 - Available if these features have been installed
 - They import the Connexis or TCPServer library projects from the installation into the workspace

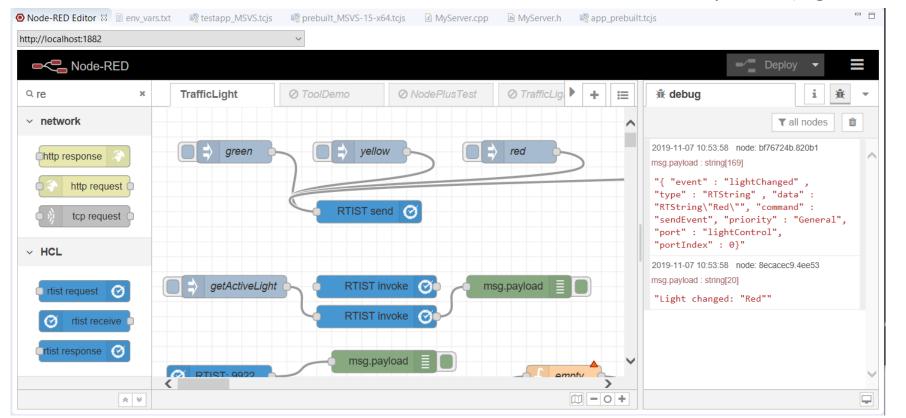
NodePlus

- ▶ HCL NodePlus is a new install component of HCL RTist
 - Note: Currently NodePlus is not available in IBM RSARTE
- NodePlus provides all necessary tooling for developing IoT applications using Node-RED (and related technologies)
 - Node-RED projects both for creating Node-RED nodes and flows of interconnected nodes
 - Node-RED server for convenient deployment of Node-RED flows within the Eclipse workbench
 - Node.js projects for creating Node.js applications
 - Node.js server for convenient deployment of Node.js applications within the Eclipse workbench
 - Swagger for specifying APIs using Swagger documents
 - Node.js Debugger for debugging Node.js applications
 - Pug (formerly known as Jade) for template-based rendering of webpages
 - Unit test

Name	
>	Git integration for Eclipse
>	Git integration for Eclipse - experimental features (incubation)
>	☐ □□□ Java implementation of Git
>	✓ ^{□□} NodePlus
>	RTist Core
>	RTist Extra Functionality
>	RTist Integrations

- Node-RED editor
 - Configure nodes and wire them together into flows
 - Deploy changes to the Node-RED server

- View debug output and execution within the flow
- Install new nodes to the palette (e.g. from the public library)

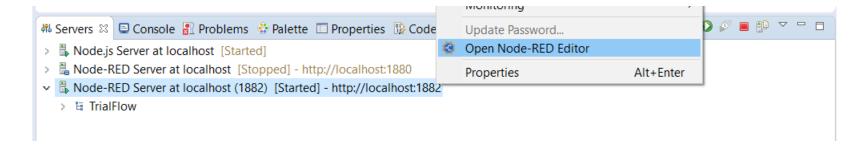


Node-RED Flow Projects

■ Flows can be created directly in the Node-RED editor, but creating them as Eclipse projects has many benefits (e.g. team development using SCM integration)

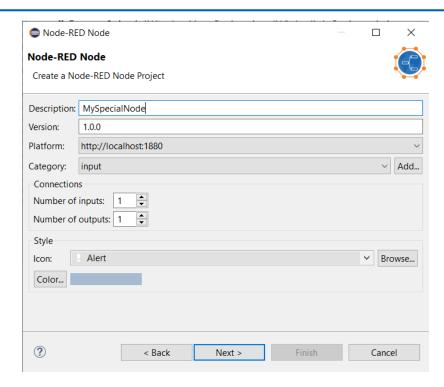


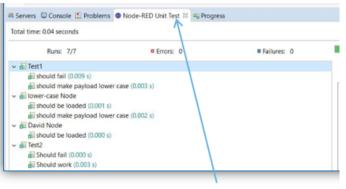
- An intuitive wizard for creating Node-RED Flow projects
- Either create a flow from scratch or start from one of the existing flows in the public library
- Node-RED Server
 - A dedicated Servers view lets you create, start and stop Node-RED servers within the Eclipse workbench
 - Deploy a Node-RED flow onto a selected server and open its Node-RED editor



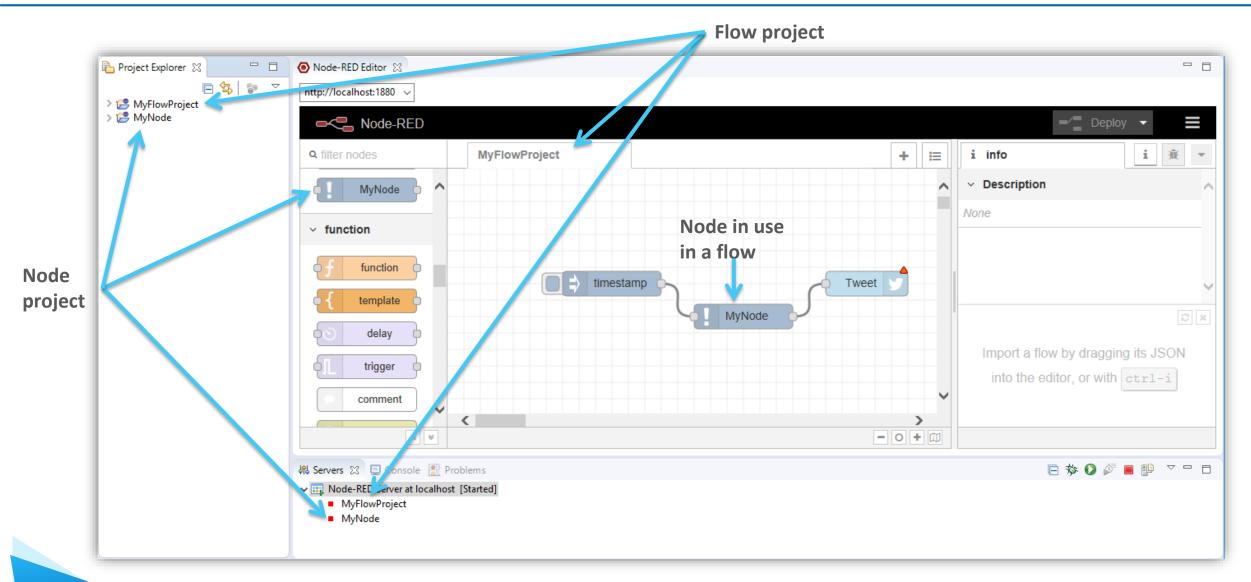
▶ Node-RED Node Projects

- More than 1900 nodes exist in the public library, but sometimes you may need to create you own specific node
- An intuitive wizard for creating Node-RED Node projects
- Benefit from all the usual Eclipse features when developing your node (e.g. SCM integration)
- Either create a node from scratch or start from one of the existing nodes in the public library
- Unit test of Node-RED nodes
 - Unit tests are created using the Mocha framework and results are shown in a special Node-RED Unit Test view

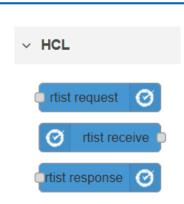




Custom "Unit Test" view



- ▶ Nodes for communicating with an RTist application
 - rtist request
 Let a flow send or invoke an event into an RTist application
 - rtist receive
 Trigger a flow when receiving an event that is sent or invoked from an RTist application
 - rtist response
 Reply to a received event that is sent or invoked from an RTist application
- ▶ These nodes make use of the JSON API provided by <u>lib-tcp-server</u> (i.e. the RTist application must use this library)
 - The nodes can be statically configured in the Node-RED editor
 - It's also possible to provide many of the node properties in the message payload for a more dynamic behavior

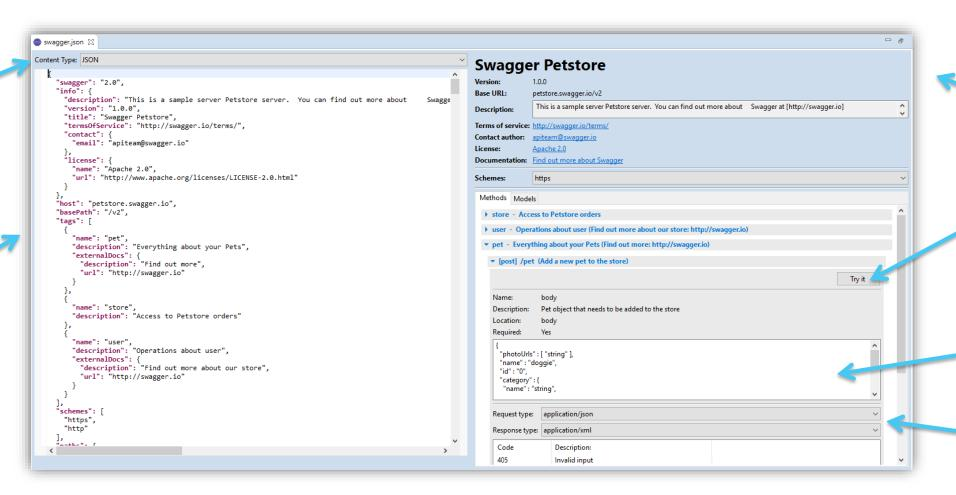


Swagger Support in NodePlus

Document APIs using Swagger in a new Swagger editor

Support for JSON and **YAML** syntax

Syntax highlight and content assist



Visual API representation

Support for executing / testing API

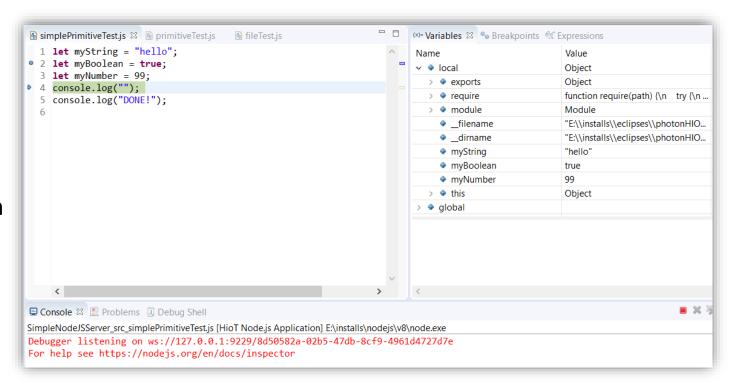
Automated generation of example data

Content types selections

Node.js Tools in NodePlus

- Wizard for creating Node.js projects
- Create, start and stop a Node.js server from within the Eclipse workbench
- Debug Node.js applications with a modern JavaScript debugger
- New editor for developing HTML pages for your Node.js application using the Pug template engine

Copyright © 2020 HCL Technologies Limited | www.hcltechsw.com





HCL

Relationary

BEYOND THE CONTRACT

\$7 BILLION ENTERPRISE | **110,000** IDEAPRENEURS | **31** COUNTRIES

