

What's New in HCL RTist 10.3

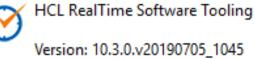
updated for sprint 2019.27



Copyright © 2019 HCL Technologies Limited | www.hcltechsw.com

Overview

- RTist 10.3 is based on Eclipse Photon (4.8)
- HCL RTist is functionally equivalent and 100% compatible with IBM RSARTE.



Release: 2019.27

(c) Copyright IBM Corporation 2004, 2016. All rights reserved.
 (c) Copyright HCL Technologies Ltd. 2016, 2019. All rights reserved.
 Visit https://www.hcltech.com/products-and-platforms/support





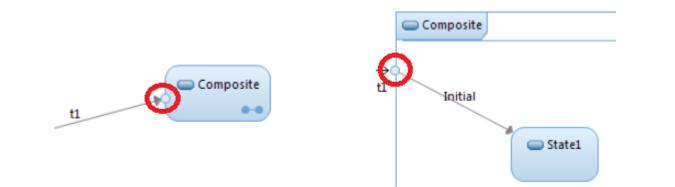
- Internal transitions for the enclosing composite state can now be shown in a compartment beside the state chart diagram of the composite state.
- The transitions can be shown in columns to get a compact presentation





Navigation in Hierarchical State Machines

- A transition path can now more easily be followed in a hierarchical state machine by means of the "Go Inside" and "Go Outside" commands
 - Select an entry/exit point before going outside to highlight the same entry/exit point in the enclosing state machine. And in the same way when following a transition path into a composite state.





Navigating to Diagrams in the Project Explorer

 Perform Navigate – Project Explorer in the background of a diagram to navigate to the diagram in the Project Explorer

- Previously it was only possible to navigate to the model element owning the diagram
- Navigating to diagrams from search results also work now

External Projects Import (1/2)

- A new view makes it easier to import external projects into the workspace
- Define where to look for external projects and then import found projects easily into the workspace
- Now possible to specify the location of external projects with a file on the same format as is supported by the model compiler

External Projects

External projects are projects that are currently not part of your workspace, but that others in your team may have in their workspaces. You may therefore want to search in those projects and perhaps also later import them into your own workspace.

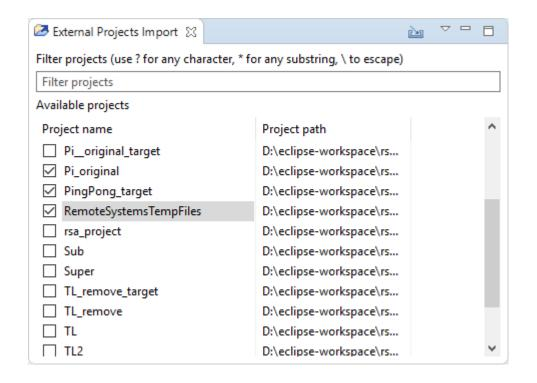
Select external project provider

Do not use external projects

Use external projects in certain locations

Use external projects specified in a map file

Use external projects specified in a simple name-to-location mapping file



External Projects Import (2/2)

- Commands are available for working with the External Projects Import view using keybindings
 - Define your desired keybindings for the commands you want to use (there are no default keybindings for them)

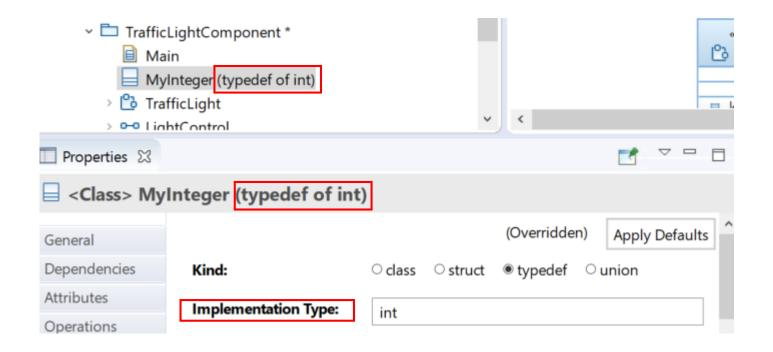
external p				ß_
Command	Binding	When	Category	User
External Projects Preferences			External Projects	
Import Selected			External Projects	
Refresh External Projects			External Projects	
Select All External Projects			External Projects	
Unselect All External Projects			External Projects	

- The External Projects Import view can now be filtered using project paths
- Often the view is automatically updated when external projects change (can for example be caused by switching branch in Git). If not, you can use the Refresh External Projects to update the list of external projects.

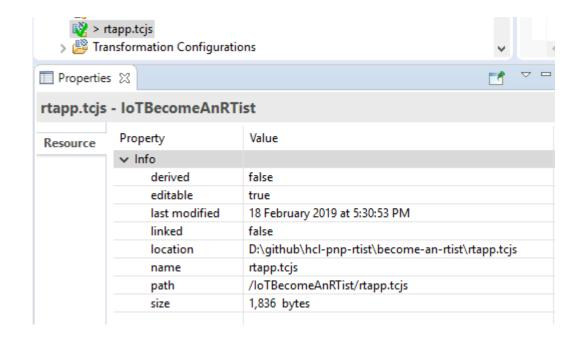


Typedef Types

- The typedef implementation type is now shown in the Project Explorer, Properties view etc.
- ▶ The "Implementation Type" property is now accessible without scrolling in the Properties view

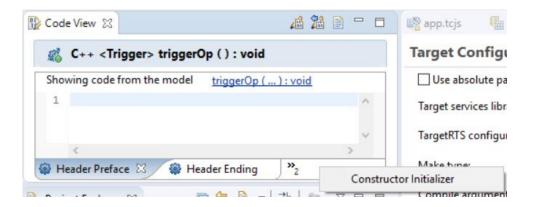


When a TC is selected information about the .tcjs file is now shown in the Properties view



Code Editing

- Some irrelevant code snippets are now hidden from the Code view
 - Constructor initializer for non-constructor operations
 - Body for interface operations and trigger operations
- ▶ Hidden code snippets can be made visible by means of the context menu



Code to Model Synchronization

The dialog that appears when synchronizing changes made in a generated file can now be automatically closed

Code To Model Synchronization /ModelDebuggerVariables_target/INNER.cpp		×
Structure Compare Image: CPPModel Image: CPPModel::INNER / Implementation Preface		
Save model when it has been updated Automatically commit changes		
? Commit	Cance	I

- The new checkbox corresponds to a new preference RealTime Development Automatically commit changes from modified generated files
 - When set, the dialog will be automatically closed after 2 seconds

Transformation Configuration Editor (1/2)

- Now supports the "Link with Editor" button of the Project Explorer
 - □ Solution [iot-fire-detector master]
 - > 🍰 Models
 - - > 🗟 «C++ Executable» pi_app
- Improved the command "Navigate to Inherited Value" so that it works in more situations

🗹 Compile de	ata classes individually			
Enable	Delete Value		[C++ Executab	le] Base.tcjs.tc
	Revert to Saved	,	-	
🗆 Genera	Override		Top capsule:	<none></none>
🗆 Optimi	Override			the state of the s
Context	Navigate to Inherited Value		🗹 Compile data cla	asses individually
_ content	Navigate to Source Code			
Default argum	ients:			





Transformation Configuration Editor (2/2)

- If a TC contains anything but single and simple assignments of TC properties, only the Code tab can be shown
 - Other tabs are hidden since form-based editing is not possible in this case
- An annotation marker is shown in the ruler of the Code tab to pinpoint these JavaScript statements
 - Remove these statements to get back all tabs in the TC editor

9 tc.createTargetProject = true; 10x)= tc.createTargetProject = false; tc.targetProject = '/Course_target'; 12 tc.compilationMakeCommand = 'mingw32-make'; 13x)= if (tc.createTargetProject) tc.compilationMakeType = MakeType.MS_nmake; 14 15 tc.compileArguments = '\$(DEBUG TAG)'; 16x): JavaScript statement beyond simple assignment tc.targetConfiguration = 'WinT.x64-VisualC++-15.0'; tc.targetServicesLibrary = 'D:\\git\\rsarte-target-rts\\rs to tonCancule - 'nlatform'/recource/Course/CDDMod Code

Access to Top-Level TC Properties from Prerequisite TCs

- A prerequisite TC can now access properties from the built TC (a.k.a. the "top-level TC")
- This is useful when creating libraries to be built in many different contexts

For example:

```
let tc = TCF.define(TCF.CPP_TRANSFORM);
```

```
let topTC = TCF.getRootTransformationConfiguration();
```



- The TC property "Enable Support for file artifacts" has been removed
- File artifacts will be translated to C++ if they are present among the source elements (i.e. they are now handled in the same way as all other kinds of model elements)

Support for In-Class Member Initializers (C++ 11)

- Two new kinds of initializers are now supported for an attribute. They will both cause attribute initialization to be generated in the class definition itself, in the header file (supported since C++ 11).
 - Brace Use brace-style initialization of the corresponding C++ variable

int a { 4 } ;

• Equal – Initialize the corresponding C++ variable with an "equal assignment"

int a = 4;

🔲 Properties 🛛 📱	Problems					
🖷 <attribute> a</attribute>						
General	nutre type.					
Documentation	Initializer Kind:	assignment 🗸				
Stereotypes	Header Preface:	assignment constructor				
Constraints		constant				
Relationships		brace				
C++ General		equal				
C++ Target RTS	Header Ending:					

Operations without Return Parameters

 It's no longer necessary to explicitly set the return type to 'void' for an operation that does not return a result

Return Type:		Set return type	

HCL SOFTWARE

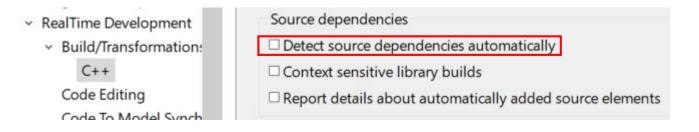
- An operation without a return parameter now translates to a void function without causing a warning
- Inconsistencies related to the return parameter are now detected (e.g. multiple return parameters, return parameter without specified type etc)
 - ✓ ∰ doltJustDolt () ∯ return : int ∯ return2 : bool

Operation> doltJustDolt ()				
General	Qualified Name: <u>CPPModel</u> ::TC	<u>P::doltJustDolt</u> Copy		
Parameters	Name: doltJustDolt			
Exceptions	Visibility: Public Pr	ivate O Protected		
Documentation				
Stereotypes	Modifiers: Static Pu	re Virtual 🗌 Const 🗌 Virtual		
Constraints	Return Type: int	Set return type		
Relationships				
C++ General	Signature: doltJustDolt () :	bool		

10:39:30 : INFO : Transforming model... 10:39:30 : ERROR : CPPModel::TOP::doItJustDoIt : Several return types are specified : [int, bool] 10:39:30 : ERROR : Transformation completed with 1 error(s) 10:39:30 : ERROR : Skipping build step because of transformation errors 10:39:30 : INFO : Done. Elapsed time 0.373 s

Model Compiler (1/4)

- Support for automatic detection of source dependencies
 - The Sources list of the built TC can be dynamically extended to include all elements that are referenced (directly or indirectly) from built elements



- > The location of the model compiler is now shown in the Preference page
 - Makes it easier to run it from the command line



Model Compiler

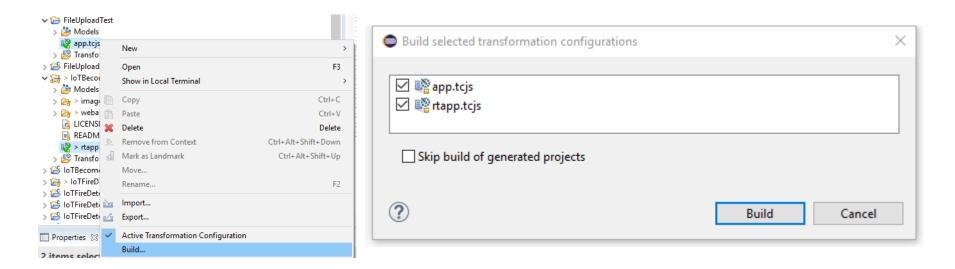
Location: D:\rtist-photon\eclipse-cpp-photon-R-win32-x86_64\eclipse\plugins\com.ibm.xtools.umldt.rt.core.tools_1.50.0.v20190412_0927\tools\modelcompiler.jar

- A new script in <install dir>/rsa_rt/tools/ makes it easier to launch the model compiler
 - No longer necessary to find the location of the containing plugin
- Running the model compiler with no command-line arguments will now show its help
- Make is now always run as part of building (it will detect whether something needs to be built or not)
- There are new preferences for the build server (i.e. the model compiler running in server mode)
 - It can now be disabled, so it isn't automatically launched at start-up (useful in case no build features are used)
 - A new button for opening the build server log (helps troubleshooting)
 - A new preference for automatically restarting the build server when it has been idle for a certain time

Build Server	
VM arguments:	-Xverify:none -Xmx4024m
Port range (syntax is lower:upper), restart is required :	61004:61020
Status: server is running at port 61004	Restart Server Log
Restart build server on idle time (in mins)	30

Model Compiler (3/4)

- ▶ It's no longer necessary to specify a license when launching the model compiler from command-line
 - The license of the RTist installation will be used
- Multiple TCs can now be built in one go
 - Select all TCs to build in the UI and perform the Build context menu command
 - The selected TCs will be built one by one consecutively



- Environment variables can now be used in the "Build folder" of an external library TC
- Build variant scripts can now update TC prerequisites during the build. Also, there are now error messages printed if a build variant script tries to modify any TC properties that are not allowed to be modified (e.g. Type or Parents). In general, the handling of errors that may arise when interpreting a built variant script has been improved.
- The model compiler now detects if names of generated files clash (i.e. accidental overwriting of another file with the same name)

HCL SOFTWARE

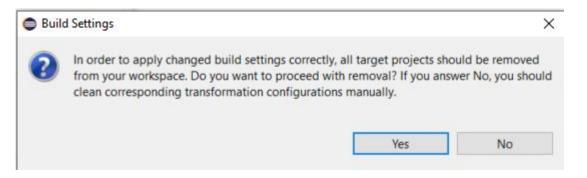
• Can for example happen if you have model elements with the same name in different packages

Code Analysis

- Generated CDT projects are now set-up to use CDT GCC Built-in Compiler settings
 - Makes code analysis work better

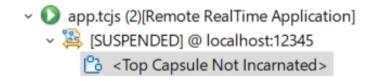
14:19:58 : INFO : Generating XML file with CDT projects info... 14:19:58 : INFO : CDT GCC Built-in Compiler Settings provider will be applied to generated target projects for Code Analysis support 14:19:59 : INFO : Generating XML file with CDT projects info... Done

- Disable this in Preferences if not using a GNU compiler (*RealTime Development Build/Transformations C++ Generate additional information for Code Analysis*)
- Note: When this preference is changed all target projects should be removed. A dialog appears to do this automatically.

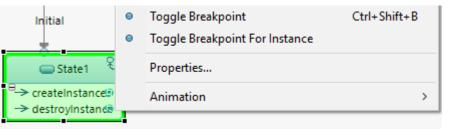


Model Debugger (1/4)

- The Debug view now shows more clearly when the top capsule has not yet been incarnated
 - Also, ports for the top capsule are not shown until it has been incarnated



- "Type-wide" breakpoints are now supported
 - Breakpoints set before starting a model debug session applies to all instances of a capsule ("type-wide")
 - In an instance diagram you can now choose if a breakpoint should be "type-wide" or only apply on that particular instance





Model Debugger (2/4)

- Breakpoints are now more clearly described in the Breakpoints view
 - Distinction between "type-wide" and instance breakpoints



- ▶ In-line editing of data for an event in the Events view is now supported
 - Only use the browse (...) button when entering data spanning over multiple lines

≱ ^b yellow	void		
♣ [®] createInstance	int	1	
🗞 setTimer	int	1	

- The number of instances in a capsule part are now shown in the Debug view
 - A special icon is used to denote empty capsule parts

 A special icon is used to denote empty capsule parts

 A special icon is used to denote empty capsule parts

 A special icon is used to denote empty capsule parts

 A special icon is used to denote empty capsule parts

 A special icon is used to denote empty capsule parts

 A special icon is used to denote empty capsule parts

 A special icon is used to denote empty capsule parts

 A special icon is used to denote empty capsule parts

 A special icon is used to denote empty capsule parts

 A special icon is used to denote empty capsule parts

 A special icon is used to denote empty capsule parts

 A special icon is used to denote empty capsule parts

 A special icon is used to denote empty capsule parts

 A special icon is used to denote empty capsule parts

 A special icon is used to denote empty capsule parts

 A special icon is used to denote empty capsule parts

 A special icon is used to denote empty capsule parts

 A special icon is used to denote empty capsule parts

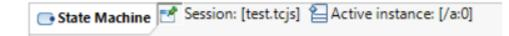
 A special icon is used to denote empty capsule parts

 A special icon is used to denote empty capsule parts

 A special icon is used to denote empty capsule parts

Model Debugger (3/4)

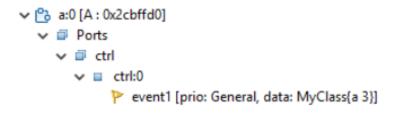
- Instance diagram labels are more compact now
 - Shows the launch configuration name (by default named as the TC) and the instance path



Event queues are now shown in the Debug view. Under each port instance you can see the events waiting to be dispatched to that particular port instance.

HCL SOFTWARE

The event priority and data (if any) is shown



• The Variables view now shows also private inherited attributes of a capsule instance

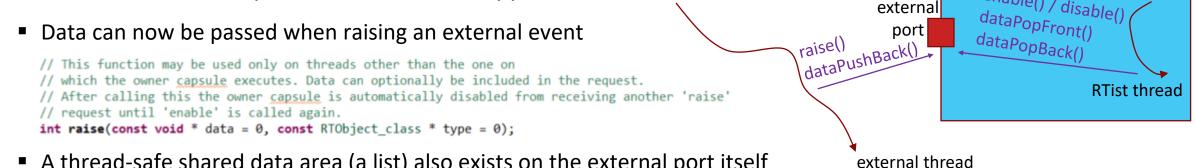
Model Debugger (4/4)

- The Variables view can now show values of attributes also when the application is running
 - It's no longer necessary to suspend the application to view attribute values
 - The view is updated each time a new capsule instance is selected in the Debug view
 - It's also possible to force an update by pressing a new Refresh button in the tool bar
 - A new toggle button Toggle Monitor Variables lets the view automatically update whenever the value of an attribute changes at run-time



External Port Data

• The TargetRTS implementation of external ports has been extended to make it easier for code running in an external thread to pass data to an RTist application thread. enable() / disable(



HCL SOFTWARE

A thread-safe shared data area (a list) also exists on the external port itself

// Put a data object at the end of the externalData list. The data object should be non-null and dynamically allocated by // code in the external thread, which calls this function. void dataPushBack(void*);

// Pops the front data object off the externalData list. Returns the number of remaining data objects in the list // (the data will be null in case of error, for example when attempting to pop from an empty list). // This function is usually called by the owner capsule thread, and it should delete the popped data object when done with it. unsigned int dataPopFront(void**);

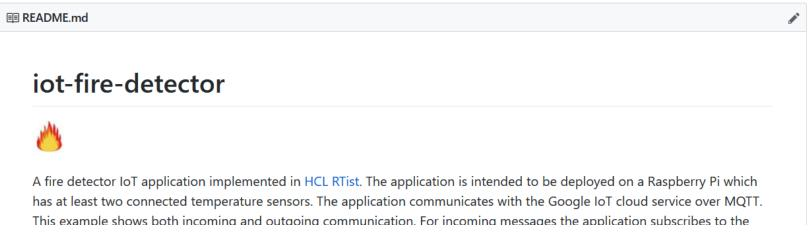
// Pops the back data object off the externalData list. Returns the number of remaining data objects in the list // (the data will be null in case of error, for example when attempting to pop from an empty list). // This function is usually called by the owner capsule thread, and it should delete the popped data object when done with it. unsigned int dataPopBack(void**);

// Attempts to find a specific data object in the externalData list. If it is found it will be deleted. void dataDelete(void*);

28

GitHub Repositories

- A number of RTist sample applications have been created on GitHub
 - Focus is to show various ways how to send messages to or from a generated C++ application
- Also used for providing libraries of reusable functionality
- Repositories are located in the <u>https://github.com/hcl-pnp-rtist</u> organization and are MIT licensed
- Pull requests are welcome

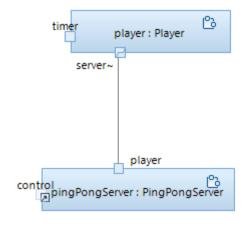




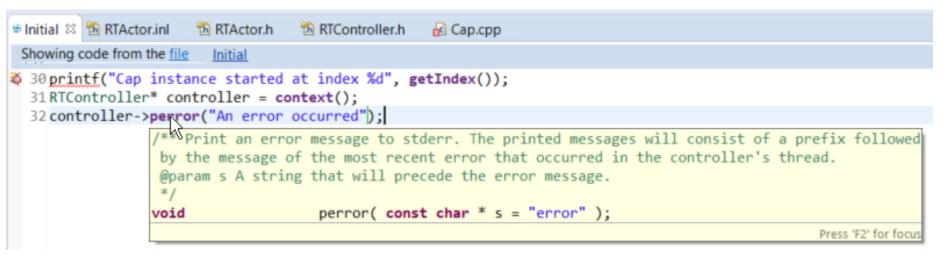
JSON API for External Communication with RTist Applications

- lib-tcp-server is a library that allows an RTist application to communicate with other applications over TCP
 - Provides a JSON-based API for sending and invoking events on certain ports
 - Outgoing events on those ports can be routed to an external application
 - The external application can also reply on an outgoing invoke
 - Available on GitHub as an open-source library
- The API can be used for developing distributed applications
 - A light-weight alternative to using Connexis
 - pingpong-distributed is a sample distributed application built this way
- The API can also be used as a way to test applications
 - Black-box testing of the system interface, or white-box testing where some parts of the application are mocked out

{ "command": "sendEvent", "port" : "trafficLight", "event" : "test_int", "data" : "int 15" }



- The most commonly used classes and functions in the TargetRTS are now documented using Doxygen comments
- Generated Doxygen documentation is included in the Help
- This documentation is also useful when editing or viewing code in the Code editor



HCL SOFTWARE

Note that the Code view does not support showing these tooltips

Searchable API Documentation

Both the C++ TargetRTS APIs and JavaScript APIs are now searchable from the Help

🕼 Help 🛛	
🖹 Contents 櫡 Search 📽	Related Topics 💷 Bookmarks 篇 Index
• Search expression:	
incarnate	~ Go
Scope Default	
▼ Local Help (1-10 of 14 h	its)
Public Attributes List of	ase Class Reference se Public Member Functions Static all members Frame::Base Class frame service port. More #include
rsa_rt C++ TargetRTS incl	h Source File xtools.umldt.rt.targetrts.storage ude RTFrame.h 1 /* 2 * Licensed ICL and/or IBM 3 * Copyright HCL

🕼 Help 🛛			
Content	ts ⁹⁹ Search 📽 Related Topics	💷 Bookmarks 🗮 Index	
• Search e	expression:		
initBuildV	'ariants	~ Go	
• Scope D)efault		
▼ Local H	lelp (5 hits)	~	•
initBuil Docum 09:53:2 % JSDoc: Global object	Namespaces BVF MSG TCF Globa IdVariants load postProcess preP nentation generated by JSDoc 3.5 27 GMT+000 : Namespace: BVF I "Build Variant Frameworka : is not available in build variant s at of the model compiler. Method	8 Aquot; object. This cripts that run in the	

Online Documentation

- ▶ The RTist Eclipse Help documentation is now also available on: <u>https://rtist.hcldoc.com/help/index.jsp</u>
- This documentation is now tagged to enable search engines to index the contents

← → C'	③ ▲ https://rtist.hcldoc.com/	③ ▲ https://rtist.hcldoc.com/help/index.jsp		
Index	<u>Max</u>			
Type in the word to find:		<u>RTist User's Guide</u> >		
Loading please wait	Display	Learning RTist		
		RTist uses a subset of th		





Relationary BEYOND THE CONTRACT

\$7 BILLION ENTERPRISE | **110,000** IDEAPRENEURS | **31** COUNTRIES

